

PRICE LIST & SPECIFICATIONS

Effective September 1, 2022

All Prices are Suggested List Price

Section 1.2

FRESH IDEAS

Message Center

Parallel Writing, Tack, Mirror & Panels and Accessories

Folding Chairs CLIP

Scoop-Up

©5/2022

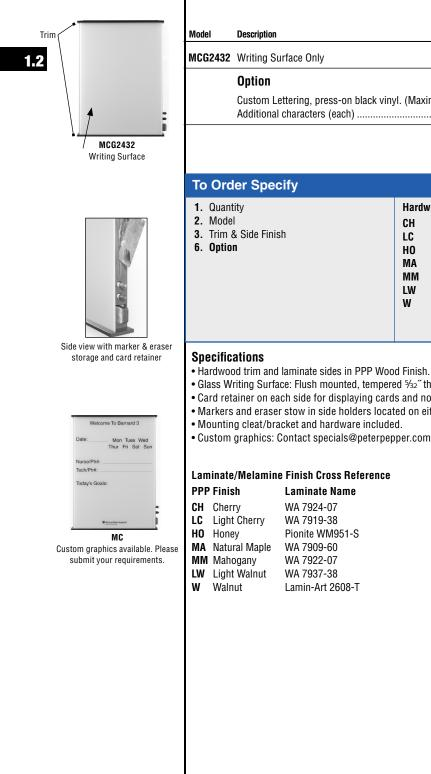
osDpd

OSHPD Seismic Compliant Anchorage in California



Message Center Glass Writing Surface

Designed in Collaboration with HDR



odel	Description	Size	List	Est. Ship Wt.
CG2432	Writing Surface Only	24w x 32h x 4d	\$ 796	45
	Option			
	Custom Lettering, press-on black vinyl. (Maximum 12 characters.) Additional characters (each)			

Shipped by Truck*

To Order Specify	
 Quantity Model Trim & Side Finish Option 	Hardwood Trim & Laminate Side FinishesCHCherryLCLight CherryHOHoneyMANatural MapleMMMahoganyLWLight WalnutWWalnut
	See PPP Color Card or Web

- Glass Writing Surface: Flush mounted, tempered 5/32" thick safety glass with white back: 23" w x 31" h.
- Card retainer on each side for displaying cards and notes.
- Markers and eraser stow in side holders located on either side. 4 dry erase markers & eraser included.
- Custom graphics: Contact specials@peterpepper.com for file requirements.



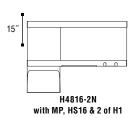


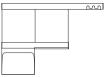
Parallel Horizontal Writing, Tack & Mirror Panels

Pepper Delivers Quicker! PDQ must be on a separate order and MUST specify PDQ. PDQ prices are printed in BOLD. Shipment within 10 business days.

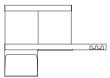
Designed by David Ryan & George Simons

1.2





H3216-2 with MP, HS16 & (T) top rail extension 12" with H3.



H3216-2 with MP, HS16 & (B) bottom rail extension 12″ with H3.

Model	Panels	Panel Size	Size	Glass, HPL, Fabric, COM, ColorCork	Upcharge Mirror (per panel)	Est. Ship Wt.
Rails wi	ith 15″ H	igh Panels				
H1616-1	1	16‴w x 15″h	16w x 18½h x ¾d	\$ 230	\$ 49	6
H2016-1	1	20″w x 15″h	20w x 18½h x ¾d	282	58	6
H2416-1	1	24″w x 15″h	24w x 18½h x ¾d	311	76	8
H3216-1	1	32″w x 15″h	32w x 18½h x ¾d	396	94	9
H3216-2	2	16″w x 15″h	32w x 18½h x ¾d	414	49	9
H4016-2	2	20″w x 15″h	40w x 18½h x ¾d	528	57	12
H4816-2	2	24″w x 15″h	48w x 18½h x ¾d	578	76	16
H4816-3	3	16″w x 15″h	48w x 18½h x ¾d	591	49	17
H6016-3	3	20″w x 15″h	60w x 18½h x ¾d	748	58	18
H7216-3	3	24″w x 15″h	72w x 18½h x ¾d	837	76	23
H4016-21	N 2	(1) 16″w x 15″h & (1) 24″w x 15″h	40w x 18½h x ¾d	507	76	13
H4816-2I	N 2	(1) 16″w x 15″h & (1) 32″w x 15″h	48w x 18½h x ¾d	577	94	15
Rails wi	ith 20″ H	igh Panels				
H1620-1	1	16″w x 20″h	16w x 23½h x ¾d	259	58	7
H2020-1	1	20″w x 20″h	20w x 23½h x ¾d	324	68	7
H2420-1	1	24″w x 20″h	24w x 23½h x ¾d	352	92	9
H3220-1	1	32″w x 20″h	32w x 23½h x ¾d	454	119	10
H3220-2	2	16″w x 20″h	32w x 23½h x ¾d		58	13
H4020-2	2	20″w x 20″h	40w x 23½h x ¾d		68	14
H4820-2 2 24 ⁷ w x 20 ⁷ h 48w x 23 ¹ / ₂ h x ³ / ₄ d		659	92	18		
H4820-3	3	16″w x 20″h	48w x 23½h x ¾d	670	58	20
H6020-3	3	20″w x 20″h	60w x 23½h x ¾d	878	68	21
H7220-3	3	24″w x 20″h	72w x 23½h x ¾d	967	92	26
H4020-21	N 2	(1) 16″w x 20″h & (1) 24″w x 20″h	40w x 23½h x ¾d	572	92	15
H4820-2I	N 2	(1) 16″w x 20″h & (1) 32″w x 20″h	48w x 23½h x ¾d	661	119	17
				1	Shi	pped k
Rail Ext	ensions					Est.
Model	Description		Size	L	ist	Ship Wt.
(T)	Extended	l Top Rail, custom length x 1¾″h	Cut to order	to next h	ft. Price ighest ft.	1 lb. per f
(B)	Extended	l Bottom Rail, custom length x 1¾″h	Cut to order			•
	essorie: Description		Size		lint	Est. Ship
Model MP		Pocket - ID 2″d at bottom, 3½″d at top	Size 11¼w x 12h x 4d		List \$ 123	Wt. 3
HS8	Shelf/Per	n Rail - 8″ - for Horizontal Models	11/4w x 12h x 40 8w x ½h x 5d		\$ 123 29	3 1
HS16	Shelf - 16	6″ - for Horizontal Models	16w x ½h x 5d		45	3
HS20	Shelf - 20 Single Ho)" - for Horizontal Models	20w x ½h x5d %w x1¼h x2d		58 56	4
H1						

Ordering Information (See page 56)





Parallel Vertical Writing, Tack & Mirror Panels

Pepper Delivers Quicker! PDQ must be on a separate order and MUST specify PDQ. PDQ prices are printed in BOLD. Shipment within 10 business days.

Designed by David Ryan & George Simons

1.2





with VS20



with VS24

Model	Panels	Panel Size	Size	Glass, HPL, Fabric, COM, ColorCork	Upcharge Mirror (per panel)	Est. Ship Wt.
Rails with	h 15″ Wi	ide Panels				
V1616-1	1	15″w x 16″h	18½w x 16h x ¾d	\$ 230	\$ <mark>49</mark>	6
V1620-1	1	15″w x 20″h	18½w x 20h x ¾d	282	58	6
V1624-1	1	15″w x 24″h	18½w x 24h x ¾d	311	76	8
V1632-1	1	15″w x 32″h	181⁄2w x 32h x ¾d	396	94	9
V1632-2	2	15‴w x 16″h	181⁄2w x 32h x ¾d	414	49	11
V1640-2	2	15″w x 20″h	18½w x 40h x ¾d	528	58	12
V1640-2N	2	(1) 15	18½w x 40h x ¾d	507	76	13
Rails with	h 20″ Wi	ide Panels				
V2016-1	1	20″w x 16″h	231⁄2w x 16h x ¾d	259	58	7
V2020-1	1	20″w x 20″h	231⁄2w x 20h x ¾d	324	68	7
V2024-1	1	20″w x 24″h	231⁄2w x 24h x ¾d	352	92	9
V2032-1	1	20″w x 32″h	23½w x 32h x ¾d	454	119	10
V2032-2	2	20″w x 16″h	23½w x 32h x ¾d	471	58	13
V2040-2	2	20″w x 20″h	231⁄2w x 40h x ¾d	612	68	14
V2040-2N	2	(1) 20″w x 16″h & (1) 20″w x 24″h	231⁄2w x 40h x ¾d	572	92	15
				1	Shi	pped l

Rail Accessories				Est. Ship
Model	Description	Size	List	Wt.
VS20	Shelf - 18½" - for Vertical Models	18½w x ½h x 2¼d	\$ 58	3
VS24	Shelf - 23½" - for Vertical Models	231/2w x 1/2h x 21/4d	68	3
HL	Left Hook for Vertical Models		65	1
HR	Right Hook for Vertical Models		65	1

To Order Specify

1. Quantity ColorCork Panel Type Fabric Selection - see page 8 2. Rail Model HPL 2186 Guilford of Maine 3. Panel(s): Width, Type & Finish Glass Marker Board 2187 Sprite Style 2671 Rail Accessories Lido Style 2858 Mirror 2209 Fabric Tack Board 4. Quantity and Model(s) Crosstown Style 2526 ColorCork - For specifications, COM: Customer's Own Material Rail Extensions (H Models) see page 8 Page 8 for shipping information 5. Model, Length in Inches

See PPP Color Card or Web

Specifications

- Parallel is available in horizontal and vertical configurations, with multiple panel and accessory options.
- Shelf, hooks and magazine/chart packets can be located anywhere on rail, secured with set-screw.
- Rails: $1\frac{34}{h} \times \frac{34}{d}$, shelf, hooks and panel dividers are Natural Anodized Aluminum.
- Magazine/Chart pocket in Aluminum Metallic. Front panel: 10"h.
- End caps, injection molded polycarbonate.
- Glass marker board, $\ensuremath{\ensur$
- HPL writing surface is a high pressure laminate, non-magnetic.
- Both Glass and HPL writing boards include 4 dry erase markers and eraser.
- Mirror, $\% \ensuremath{^{\prime\prime}}$ thick glass laminated to .125 substrate.
- Fabric or COM laminated to lightweight tackable core.
- ColorCork: Washable, tackable surface which reseals itself after pins are removed. Ideal for clean room environments.
- Custom sizes and configurations available. Please submit your requirements.
- Parallel is shipped KD, assembly required, hardware included.



© 5/2022

17929 S. Susana Road, Compton, CA 90221 • PHONE 800.496.0204 • PHONE 310.639.0390 • FAX 310.639.6013 www.peterpepper.com • email: info@peterpepper.com



Folding Chairs

Scoop-Up Designed by Joe Ricchio



CLIP



Scoop-Up

CLIP			List	Est. Ship
Model	Description	Size	Each Chair	Wt.
CLIP	Folding Chair Folded size: 35 'h x 1 ''d	17w x 31h x 17¾d	\$ 575	31†
CS3	Options - Clip Wall Bracket - Small Hook, 3¼ [‴] deep Holds 2 CLIP Chairs	6w x 2h x 3¼d	82	1
CS6	Wall Bracket - Large Hook, 6 [~] deep Holds 4 CLIP Chair	6w x 2h x 6d	97	1

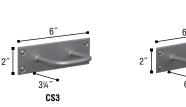
FOB Compton CA

† Weight per pair.

Chair prices are LIST each. Chairs shipped 2 per box. † Weight per pair.

Scoop-U Model	p Designed by Joe Ricchio BIF MA Description	Size	List Each Chair	Est. Ship Wt.
Scoop-Up	Folding Chair with Upholstered Seat Folded size: 35½″h x 2¾″d	19½w x 32h x 21d	760	33*†
CS3	Options - Scoop-Up Wall Bracket - Small Hook Holds 1 Scoop-Up Chair	6w x 2h x 3¼d	82	1*
CS6	Wall Bracket - Large Hook Holds 2 Scoop-Up Chairs	6w x 2h x 6d	97	1*
CAL133	Fire rated upholstered seat		70	
			FOB Com	pton CA

Chair prices are LIST each. Chairs shipped 2 per box.



To Order Specify			
 Quantity Model Finish Upholstered Seat Finish (Model Scoop-Up) Options 	CLIP Finishes Wood Seat/Mesh Back NB Beech/Grey LC Light Cherry/Grey WEN Wenge/Chocolate	Scoop-Up Wood Finish LC Light Cherry HO Honey MA Natural Maple	Finishes Upholstered Seat Morbern/Legacy LY-604 Chiffon LY-624 Slate LY-625 Black COM Customer's Own Materia Page 8 for shipping information
	See	Web	
Specifications			
CLIP • Seat: Natural Beech. • Seat Height: 18½". • Back: Vinyl coated polyester m • Frame: Rectangular steel tube; aluminum finish.		of ANSI/BIFMA X5.1-2 • Frame & Back: Natural • Seat Height: 18".	irs meet the acceptance criteria 2002 Chair Test Standards. I Maple in select PPP wood finishes. rbern/Legacy faux leather over foam

CS6

- Chair 1 "d when folded.
 Optional Wall Bracket: Steel, Aluminum Metallic finish.
- pad. See Morbern Legacy Website.
- Custom Stain Match: Minimum quantity 100, \$305 NET.
- Optional Wall Bracket: Steel, Aluminum Metallic finish.



17929 S. Susana Road, Compton, CA 90221 • PHONE 800.496.0204 • PHONE 310.639.0390 • FAX 310.639.6013 www.peterpepper.com • email: info@peterpepper.com

Morbern/Legacy Fabrics

LY-604ChiffonCOM: Customer's Own MaterialLY-624SlateLY-625Black

COM - Customer's Own Material

Optional COM - Customer's Own Materials are available on most tackable panels.

Shipping Instructions for COM

When ordering material, customer must have supplier of material mark the following information on the outside of the package.

- 1. Buyer's name.
- 2. Purchase Order Number to PPP.
- 3. Purchase Order date.
- 4. Work Order Number material is to cover.
- 5. Quantity and model number(s) material is to cover.
- 6. Specify fabric direction: conventional or railroad.

Scoop-Up Seat materials to be shipped FREIGHT PREPAID to:

All materials to be shipped FREIGHT PREPAID to:

Peter Pepper Products, Inc., 17929 S. Susana Road, Compton, CA 90221.

Responsibility for COM shipments:

- We cannot be held responsible for performance of COM covering materials, nor shall we be held responsible for yields
 or variations in tone or weaving.
- All responsibility for COM shipments is between the buyer and the source.

